



-Ø⁻ NordicTrack

SKU: NTL15421-INT





PRODUCT DESCRIPTION

10-

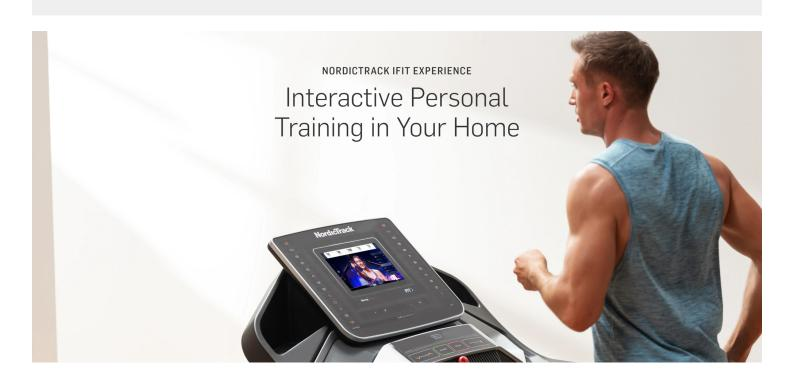
HD Smart Touchscreen

12%

Incline Technology 3% Decline

iFIT>

Smart-Response Drive System



10" HD Smart Touchscreen

LIVE Interactive Studio Workouts

Get high-energy studio classes that always fit into your schedule with trainers who control your speed and incline in real time!





Let Our Trainers Move You

Our incredible, on-demand workouts feature real-time trainer controls where our iFIT trainers LIVE control your speed, incline, and decline.



AUTOMATIC TRAINER CONTROL




TRAIN WITH ELITE PERSONAL TRAINERS



GLOBAL WORKOUTS







Our iFIT trainers use Speed and Incline Controls to adjust your machine's incline, decline, and speed in real-time.



-3-12% LIVE INCLINE




0-22 KM/H LIVE SPEED



ONE TOUCH® CONTROLS







FlexSelect™ Cushioning

Our FlexSelect $^{\text{\tiny TM}}$ cushioning allows you to soften impact on your joints by engaging dampeners or create a real road-running experience.



LOWER IMPACT CUSHION



ROAD-RUNNING EXPERIENCE

Smart-Response Drive System

An incredible Smart-Response Motor is built to move you through your toughest Interactive Training sessions.





REDUCED VIBRATION






Physical and Mental Strength

Strong doesn't just mean bulging muscles. While iFIT's strength training workouts aim to build your body, our guided mindfulness sessions provide essential mental health exercises.











Other Features






















ADDITIONAL INFORMATION

More Information



Foldable	Yes
Warranty	Frame: Lifetime, Main motor: 4 years, Deck: 2 years, Other parts: 1 year, On-site labour: 1 year
Panel Design	10-inch, full-color touchscreen
Speed	0 - 22km/h OneTouch™ Controls
Product Dimension	210 x 89.5 x 151 cm (L x W x H)
Max Load	136kg
Product Weight	100kg
More Information	Full-color touchscreen, Integrated tablet shelf, Workout fan
Motor Power	3.5 CHP Plus Motor
Incline	-3 - 0 - 12% OneTouch™ Controls
Running Area	51 x 152cm