




SKU: RVJF-10721BKBT







PRODUCT DESCRIPTION







QUICK ADJUST CONTROLS

Quick adjustment buttons (speed/incline) are conveniently located at the handles for easy control of the treadmill.





15% INCLINE CONTROLS

Reduce impact on your joints and burn more calories with incline training. Take the deck up to 15 percent incline with just the touch of a button.





ANTI SLIP SIDE RAIL

Large anti slip foot pads prevent accident by allowing users to get out of the treadmill safely.





AIR MOTION CUSHIONING

Air Motion Cushioning transfers air between its eight pods to offer support where it's needed.

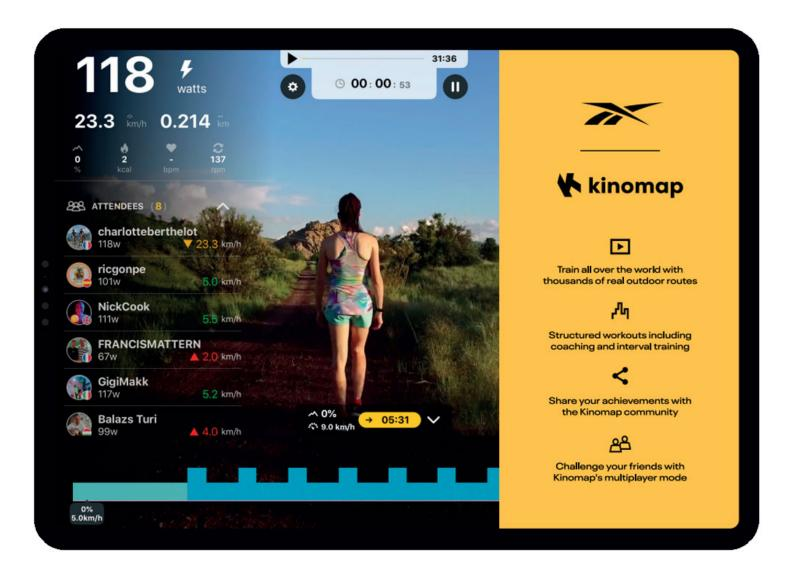




FOLDABLE

Soft drop hydraulic folding mechanism allows quick and easy space-saving storage.






BLUETOOTH ENABLED TECH

Kinomap compatible - run real-world routes, challenge your friends and analyse workouts.

Reebok App – track and monitor your training, recording key stats such as distance covered, calories burned and average pace for both live feedback and post-workout analysis.









AIR MOTION CUSHIONING TECH



Reacts to each foot strike, transferring air between the cushioning pods to offer support and reduce impact strain





JET300

HIGH PERFORMANCE POWER



0.5 – 12.4 mph / 1 - 20kph speed range



High performance, compact 2.5hp motor









JET300

SPACE SAVING DESIGN



Folded dimensions:

124 (I) \times **86** (w) \times **162** (h)cm

49" (I) × **34**" (w) × **64**" (h)



Soft-drop folding mechanism folds away the running deck to save on space





JET 300

ADDITIONAL FEATURES



Speaker system connects to your phone



Phone / tablet holder for following apps



Quick access speed and incline keys



Hand pulse sensors



6 window LED screen



Adjustable cooling fan



2 water bottle holders



Transport wheels



Floor level adjustment

Delivering detailed real-time performance stats, the clear six-window LED screen + profile chart relays speed, time, distance and calorie metrics including heart-rate info straight from the treadmill's hand pulse sensors. Fitted with a smartphone/tablet holder atop the control console, the Jet 300 allows you to watch your favorite shows or listen to your training playlists through the integrated 5W speakers.

Compatible with Kinomap, the Jet 300 Treadmill helps to push your home workouts even further. With a whole host of challenges and scenic motion videos at your disposal, the Kinomap app helps you tailor and track your workouts from your phone, or even compete with your friends in multiplayer mode.

Fitted with an adjustable cooling fan to keep you comfortable whilst you train, the 300's console offers a host of functionality for both performance and comfort. Equipping you with quick speed and incline shortcut keys plus simple adjustment buttons, the Jet 300 has all bases covered for



enhanced home cardio. Substantially built for dependable quality, the 300's high max. user weight of 140kg verifies the treadmills hardwearing design. Complete with a spacious running area of 59 (L) x 20 (W) in, the Jet 300 is easy to build with an integrated soft-drop folding mechanism and built-in transport wheels allowing you to train anywhere in the house.

Powerful, quiet and durable 2.5 HP motor
Speed range from 0.5 - 12.4 mph

Air Motion Cushioning transfers air between its eight pods to offer support where it's needed
15 levels of power incline to tailor the intensity of your workouts

• Quick speed and incline shortcut keys located on the console for swift and easy adjustments

Simple incline and speed adjustment keys located on the handles
24 motivational fitness programs plus 3 user-defined and 3 HRC programs

• 3 target modes including distance, time and calories

• 6 window LED + profile chart to track your running performance

- Smartphone and tablet holder atop the console provides an optimum viewing angle
 - Live feedback metrics include speed, time, distance, calories, pulse and bodyfat
 - Hand pulse sensors located on the front hand rests for easy on-the-go tracking
 - Integrated 5W speaker system with MP3 aux connectivity
- Media hub with aux and headphone ports plus USB charging; keeping your workouts powered
 - Fitted with an adjustable console fan to keep you cool during tough workouts
 - Spacious running area suitable for all runners 59 (L) x 20 (W) in.
 - Solid build quality with a maximum user weight of 308 lbs
 - Soft drop hydraulic folding mechanism allows quick and easy space-saving storage
 - Simple setup with easy to follow assembly instructions and all tools included
 - Setup dimensions 75.59 (L) x 33.86 (W) x 56.5 (H) in.
 - Folded dimensions 49.02 (L) x 33.86 (W) x 64.17 (H) in.
 - Built-in transport wheels make it easy to move once setup
 - Dual water bottle storage areas help you stay hydrated for top performance
 - Soft-touch handlebars bring more comfort to your home cardio
 - Floor level adjustment to ensure solid grounding and a stable running platform
 - Kinomap compatible run real-world routes, challenge your friends and analyse workouts
 - Reebok Console App enjoy training apps, take-on workouts, and track your data

ADDITIONAL INFORMATION

More Information

Program	24 motivational fitness programs plus 3 user-defined and 3 HRC programs
Foldable	Yes
Warranty	Mainframe: 2 years, Other parts: 1 year
Packaging	206 (L) x 91 (W) x 38 (H) (100kg)
Panel Design	6 window LED + profile chart to track your running performance
Speed	1 - 20 kph
Product Dimension	192 (L) x 86 (W) x 143.5 (H), Folded: 124.5 (L) x 86 (W) x 163 (H)
Max Load	140kg
Product Weight	87kg
Motor Power	2.5 HP
Incline	15%
Running Area	150 (L) x 51 (W) cm